2024

User Manual

TSMS VII-X Class Admission-2024

This Document will help the Candidates to follow the procedure for filling up the application form.

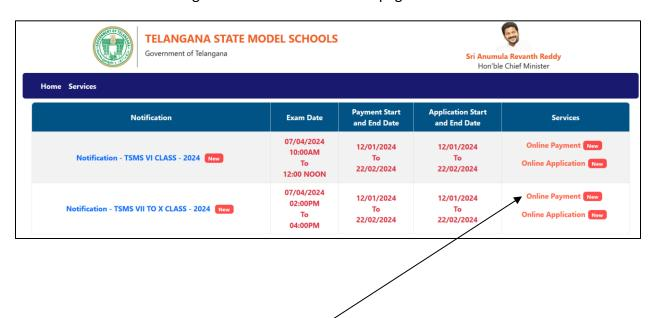


URL Details:

https://telanganams.cgg.gov.in

Procedure:

The Candidate needs to click on the URL to explore the website. By clicking the website, the user will be navigated to the **TSMS** welcome page.



- The user needs to click on the "Online Payment Link" in the services section. The system will navigate to the payment form. This link will be enabled/displayed only in the duration specified.
- All the fields are mandatory in the page. The candidate needs to fill all the fields carefully to avoid any confusion.

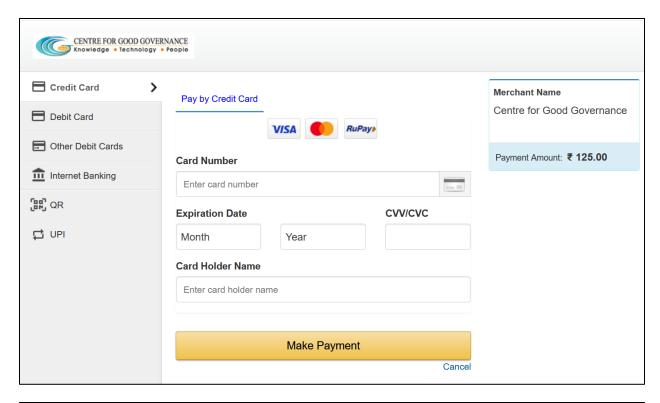
Note:

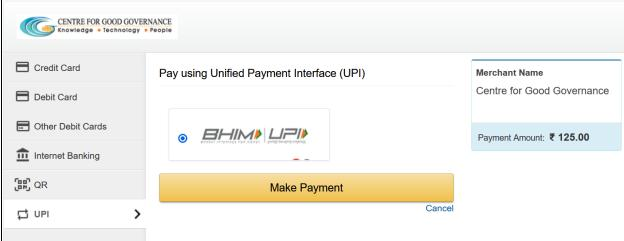
- Only Telangana State candidates are Eligible.
- One mobile number can be used for one candidate (i.e the system will not allow the candidate to make payment if the same mobile number is used for more the one candidate).

Admission Test for Class VII,V	e Model Schools III,IX,X Class Admissions - 2024 vment Form
Applying for *	Select Class
Candidate Name *	
Gender *	○ Male ○ Female
Are you a PH Candidate *	○ Yes ○ No
Community *	Select Community ~
Mobile Number *	
Do you belong to Telangana State *	○ Yes ○ No
Amount *	
Enter captcha as displayed *	OSHT HZ

- Provide Candidate Valid Mobile Number in Payment Form. Any future Communication (Message Alerts) will be sent to Candidate Mobile Number Only.
 Provide Candidate Valid Name, Mobile Number, Community, Gender and other Details. No Changes are entertained after Payment.
 Candidate alone responsible for any wrong entries (Mobile Number, Community, Gender....) made in the Payment form.
 I Declare that I have read the information bulletin of Telangana Model school into (7th/8th/9th/10th) Admissions 2024 and found myself fully eligible to appear for the entrance test as per the criteria mentioned in the Information Bulletin.

 Submit
 Designed & Developed by Centre for Good Governance
 - > The user needs to <u>Check</u> the declaration and click the <u>"Submit"</u> button. The system will navigate the candidate to the Payment gateway.





The user needs to click on any payment options for making the payment. On successful payment the candidate will be displayed the below screen consisting of payment details and SMS details as shown below. The user is provided with a **Print** option for taking the print if required.

Note: An SMS will also be sent to the candidate registered Mobile number, on successful candidate with the details mentioned on the screen.

Admission Test for Class VII, V	te Model Schools /III,IX,X Class Admissions - 2024 yment Form
	essful, please do not refresh the page.
Telangana State Model Sc	hool Class VII,VIII,IX,X - 2024
Applied For	9th class
Journal No	
Date of Payment	10-01-2024
Txn Reference No	
Amount	Rs.125.00
Status	SUCCESS
Pr	rint it

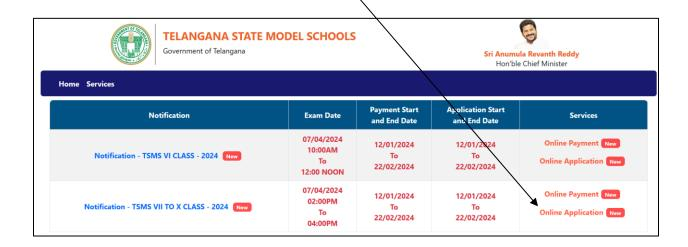
SMS Message

TSMS VII-X Class 2024: You have successfully paid an amount of 125.0 for 9th class on: 10-01-2024 Please use below details to submit application online at Visit https://telanganams..cgg.gov.in_Journal number:

Txn Reference No: MS724T2400000059 CGG

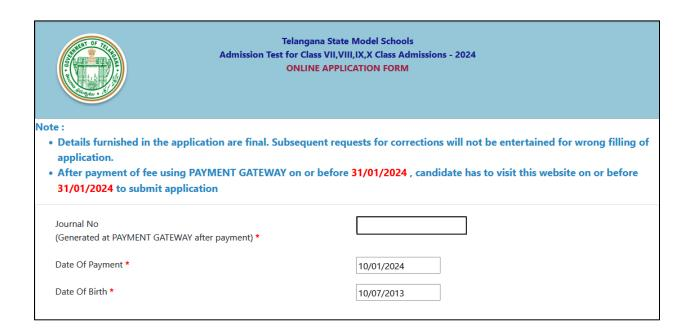
> After successful payment the candidate needs to go to "Home page" for accessing the "Online Application" form.

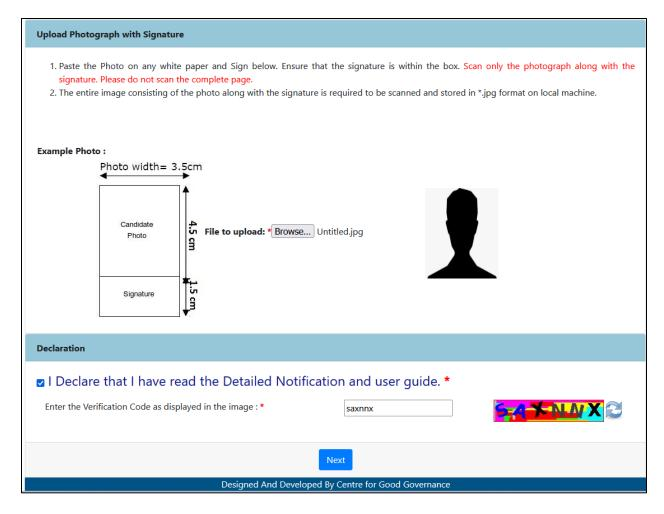
The user needs to click on the "Online Application Link" provided on the home page.



The system will navigate the user to a verification page, where in the user need to provide the "<u>Payment details</u>", "<u>Upload Photograph with signature</u>", check the "<u>Declaration</u>" and click on the "Next" button after entering the verification code (i.e. CAPTCHA) provided on the screen.

Note: The photograph size should be less than 50KB and jpg format





- > The system will validate the details provided in the above screen and navigate the user to the application form on successful validation.
- > The user needs to fill all the mandatory fields in the application form carefully.



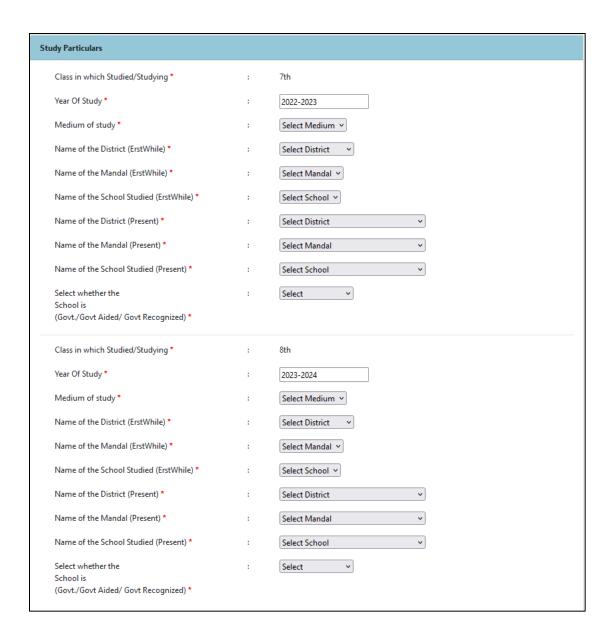
Telangana State Model Schools Admission Test for Class 9th (Academic Year 2024-25) ONLINE APPLICATION FORM

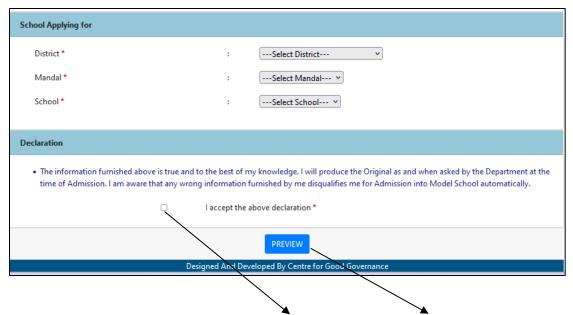
Note:

- Details furnished in the application are final. Subsequent requests for corrections will not be entertained for wrong filling of application.
- After filling the form, Click on Preview Button to preview the information filled in the form. Please check it thoroughly, EDIT the form details if needed and then only submit the same.

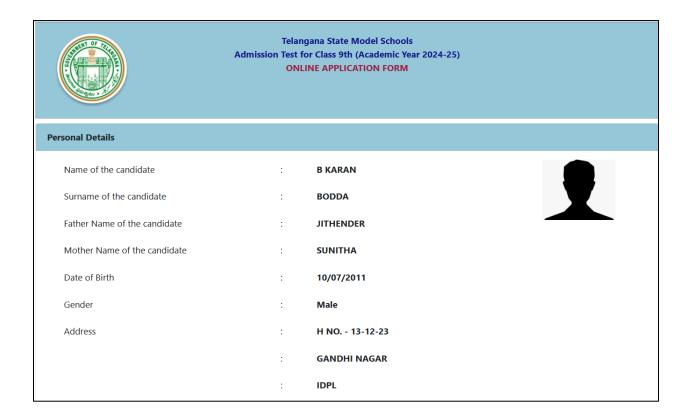
PERSONAL DETAILS			
Name of the candidate *	:	B KARAN	
Surname *	:		T T
Father Name *	:		Your uploaded photograph will
Mother Name *	:		Your uploaded photograph will look like this in your Hallticket. if you want to edit this photo,
Date of Birth *	:	Day: 10 Month: 07 Year: 2011 Age as on 31-08-2024:13 Years 01 Months 21 Days	please click BACK
Gender *	:	Male	
Address for Communication *	:		

Name of the Native District (Present) *	:	Select District
Name of the Native Mandal (Present) *	:	Select Mandal 🔻
Name of the Native District (Erstwhile) *	:	Select District 🗸
Name of the Native Mandal (Erstwhile) *	:	Select Mandal 🔻
Pincode *	:	
Email	:	name@example.com
Mobile	:	
Reservation Category *	:	ВС-В
Sub Caste	:	ENTER YOUR SUB CASTE
Identification Marks *	:	1. IDENTIFICATION MARK 1
		2. IDENTIFICATION MARK 2
Are You a PH Candidate *	:	Yes
Only for Physically Handicapped (PH) Candidates		
Visually Impaired (VH) □		
Type of Handicapped * Hearing Impaired(HH)		
Orthopedically Impaired (O	H) 🗆	





> The candidate needs to check the "**Declaration**" and click on "**Preview**" button provided. The system will display the below page with "**Edit & Submit**" buttons in the bottom.



User Manual

TSMS VII-X Class Admission -2024

Name of the Native District Present : **MEDCHAL MALKAJGIRI**

Name of the Native Mandal Present : QUTHBULLAPUR

Name of the Native District Erstwhile : RANGA REDDY

Name of the Native Mandal Erstwhile : QUTHBULLAPUR

Pincode : **500037**

e-Mail :

Mobile :

Sub-Caste : ARE MARARHI

Identification Marks : **1.A MOLE ON THE FOREHEAD**

2.A MOLE ON THE LEFT HAND

BC-B

Are You a PH Candidate : Yes

Only for Physically Handicapped (PH) Candidates

Community you Belong to

Type of : Visually Impaired (VH) : Yes : 56-60

Handicapped * Hearing Impaired(HH) : **No**

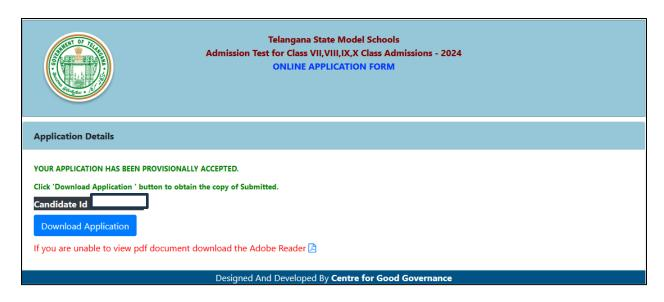
Orthopedically : **No**

CHARLER BURNER B

Handicapped (OH)

			Erstwhile			Present			School Type
Class in which Studied/Studying		Name of the District	Name of the Mandal	Name of the School Studied	Name of the District	Name of the Mandal	Name of the School Studied	(Govt./Govt Aided/ Govt Recognized)	
7th	2022-2023	English	RANGA REDDY	QUTHBULLAPUR	AKSHARA THE SCHOOL	MEDCHAL MALKAJGIRI	QUTHBULLAPUR	AKSHARA THE SCHOOL	Govt Aided
8th	2023-2024	English	RANGA REDDY	QUTHBULLAPUR	AKSHARA THE SCHOOL	MEDCHAL MALKAJGIRI	QUTHBULLAPUR	AKSHARA THE SCHOOL	Govt Aided
chool Applying	for								
ichool Applying to	for			: RA	NGAREDDY				
	for				NGAREDDY AHESHWARAI	м			

- After previewing the screen if the candidate wants to make any change to the application form filled, he/she can click on "Edit" button and go to the application form wherein they can make changes to the screen.
- On clicking the "Submit" button the system will display an acknowledgement screen consisting of "Candidate ID" and a "Download Application" button which will allow the user to download the application filled and take a print if required.



> The candidate can take a print of the application if required for reference purposes.